

Features

- 0.5 amp to 30 amp ratings.
- Cannot be manually tripped.
- Button extends for visual trip indication.
- Push button to reset breaker.
- Termination is screw or .250" QC.

Agency Approvals

W58 Series is UL 1077 Recognized as Supplementary Protectors, File E69543, and CSA Accepted as Supplementary Protectors (Appliance Component Protectors), File LR15734.

Users should thoroughly review the technical data before selecting a product part number. It is recommended that users also seek out the pertinent approvals files of the agencies/laboratories and review them to ensure the product meets the requirements for a given application.

Electrical Data @ +25°C

Calibration: Breaker will continuously carry 100% of rated load. It may trip

between 101% and 145% of rated load, but must trip at

145% at 25°C.

Dielectric Strength: Over 1,500 volts RMS. Maximum Operating Voltages: 50VDC; 250VAC.

Interrupt Capacity: 2,000 amps at 50VDC (0.5 - 30 amp models). 1,000 amps at 250VAC (0.5 - 30 amp models).

Note: 30 0amp model not UL or CSA.

Resettable Overload Capacity: Ten times rated current.

W58 series

Push To Reset Only Thermal Circuit Breaker

P (I)

Maximum Resistance vs. Current Rating @ +25°C

Current Rating in Amps	Maximum Resistance in Ohms	Current Rating in Amps	Maximum Resistance in Ohms
0.5	5.0	8	0.020
1	1.35	9	0.020
2	0.32	10	0.014
3	0.18	12	0.010
4	0.10	15	0.010
5	0.026	20	0.005
6	0.026	25	0.006
7	0.020	30*	0.004

^{*}No UL/CSA

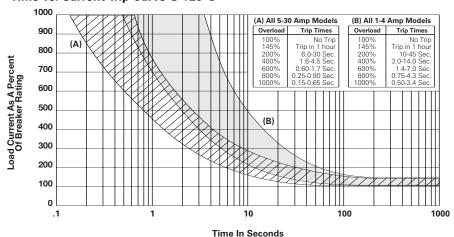
Mechanical/Environmental Data

Shock: Withstands to 10g.

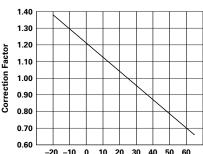
Endurance Cycling: Over 1,000 cycles at 200% of rated load.

Vibration: Withstands to 10g at 10-55 Hz. Weight: Less than 1 1/2 oz. (42.5g).

Time vs. Current Trip Curve @ +25°C



Ambient Compensation Chart




Ambient Temperature In Degrees Centigrade (°C)

To use this chart: Read up from the ambient temperature to the curve, and across to find a correction factor. Multiply the breaker rating by the correction factor to determine the compensated rating. Calculate the overloads in terms of the compensated rating to use the published trip curve.

 tyco
 Catalog 1308242

 Electronics
 Issued 3-03 (PDF Rev. 1-06)
 P&B

Ordering Information



*Not UL or CSA

Stock Items - Authorized distributors are more likely to stock the following items.

15

20

25

W58-XB1A4A-1	W58-XB1A4A-6	W58-XB1A4A-15	W58-XC4C12A-2	W58-XC4C12A-15
W58-XB1A4A-2	W58-XB1A4A-7	W58-XB1A4A-20	W58-XC4C12A-3	W58-XC4C12A-20
W58-XB1A4A-3	W58-XB1A4A-8	W58-XB1A4A-25	W58-XC4C12A-5	W58-XC4C12A-25
W58-XB1A4A-4	W58-XB1A4A-10	W58-XB1A4A-30	W58-XC4C12A-7	W58-XC4C12A-30
W58-XB1A4A-5	W58-XB1A4A-12	W58-XC4C12A-1	W58-XC4C12A-10	

30*

Outline Dimensions

9. Specify Amp Rating:

3

4

5

6

8

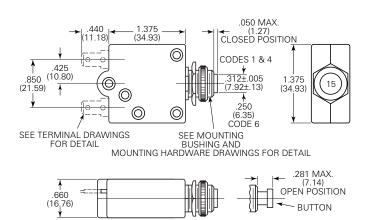
9

10

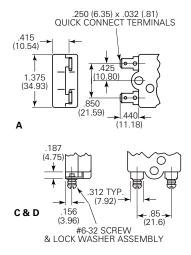
12

0.5

2



Terminal Options



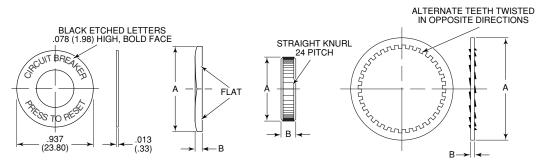
Mounting Hardware

Disc

Hex Nut

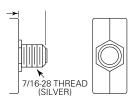
Knurled Nut

Lockwasher

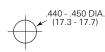


Mounting Bushing

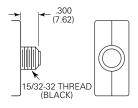
Type 1



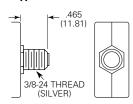
Recommended Cutout



Type 4



Type 6



Mounting Hardware Dimensions

	Dimension	Hex Nut	Knurled Nut	Lockwasher
	3/8"	.556	.562	.562
A.	7/16"	.625	.625	.540
	15/32"	.556	.625	.600
	3/8"	.085	.078	.018
B.	7/16"	.111	.125	.022
	15/32"	.078	.125	.018

Mounting Hardware Ordering Information

Mounting Bushing Code	Knurled Nut	Hex Nut	Lock Washer	Push to Reset Disc
1	55-010A	55-011A	88-021B	33-012A
4	•	55-001B	88-002A	33-012C
6	55-008A	55-001D	88-006K	33-012B

^{• 55-010}B (silver) 55-010E (black)